

Development of Hammer Blow Device to Simulate Pyrotechnic Shock

10/22/15

Sponsored by: Robert Wells, Harris Corporation Advisor: Dr. Kumar Instructor: Dr. Gupta

By Team 12: Luis Lopez, Max Mecabe, Tiffany Shaw, Justin Vigo, Sarah Wyper



Background

Importance of testing effects of pyrotechnic shock in safe manner

Damaging to electronic components

Recreating shock accurately is difficult

High acceleration and high frequency with a very short duration time

Shock can be simulated with hammer impact test

Shock Response Spectrum (SRS) curves useful for estimating damage potential

Currently, tuning of shock test system is done by trial and error, which is time consuming

Team 12 Slide 2 Slide 2 Presenter: Tiffany Shaw

Project Goals

Year One:

Developed test device

Developed modeling and analysis software



Year Two:

Improve repeatability of test device

Decouple strike plate and frame

Improve hammer release

Optimize modeling and analysis software





Needs and Specifications

Customer Needs:

- 1. Repeatability of test device
- 2. Speed up processing of SRS curves
- 3. Reduce set of test parameters
- 4. Perform test on device with reduced set of parameters

Product Specifications:

- Test device capable of testing unit up to 50 lbs. and 16" L x 16" W x 12" H
- 2. Generate SRS pyrotechnic shocks of up to 5000 g peak and 10 kHz
- 3. Develop method to model test system to guide adjustment of test parameters

Team 12 Slide 4

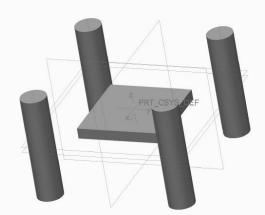


Component Design Ideas

Component	ldea 1	ldea 2	Idea 3
Decoupling plate from frame	Hydraulic Damper	Magnetic Damper	Spring-mass Damper
Power Delivery System	Gravity	Actuator	
Release System	Electromagnetic	Quick Release	
Anchoring	Aluminum Plate	Wooden Plate	Steel Plate
Hammer Orientation	Vertical to Horizontal	Horizontal to Vertical	



Design Concept 1: Decoupling Plate




Team 12 Slide 6

Presenter: Luis Lopez



Design Concept 2: Anchoring



Team 12 Slide 7

Presenter: Luis Lopez



Design Concept 3: Hammer Drop release/orientation/power

Hammer Release -electromagne -quick release

Hammer Drop -free drop -actuator



Team 12 Slide 8

Presenter: Justin Vigo



Evaluation of Design Concepts

Factors:	Cost	Reliability	Repeatability	Usability	Accuracy	TOTAL
Spring Damper	5	2	4	5	2	18
Magnet Damper	3	3	4	4	3	17
Hydraulic Damper	2	5	4	2	5	18
Electromagnet Release	4	4	4	5	5	22
Quick Release	5	3	3	5	3	19
Power Actuator	1	3	3	3	4	14
Gravity Assist	5	5	5	5	4	24

Presenter: Justin Vigo



Future Work

Design Review with Sponsor this afternoon

Refine designs and drawings

Material and part selection

Familiarization of software developed from last year

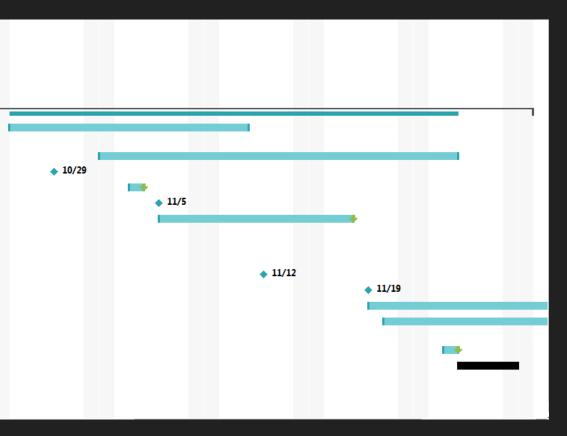
Work on Midterm Report

Team 12 Slide 10



Schedule

	 Final Design Selection 	Thu 10/15/15	Thu 10/22/15	
	Material Selection	Thu 10/15/15	Sat 10/17/15	
	CAD Drawings/Refinem	Fri 10/16/15	Thu 10/22/15	
		Thu 10/22/1!	Sun 11/29/15	
	Material Acquisition	Mon 10/26/15	Tue 11/10/15	
	Shop Time	Sun 11/1/15	Tue 11/24/15	
L .	Sponsor relecon 5	Thu 10/29/1:	Thu 10/29/15	۳.
	Peer Evaluation	Tue 11/3/15	Tue 11/3/15	1
	Sponsor Telecon 6	Thu 11/5/15	Thu 11/5/15	1
	Midterm Presentation II: Interim Design Review	Thu 11/5/15	Tue 11/17/15	
	Sponsor Telecon 7	Thu 11/12/15	Thu 11/12/15	
-	Sponsor Telecon 8	Thu 11/19/15	Thu 11/19/15	
	Final Report	Thu 11/19/15	Tue 12/1/15	
	Final Poster Presentation	Fri 11/20/15	Tue 12/1/15	
	Peer Evaluation	Tue 11/24/15	Tue 11/24/15	
	Thanksgiving Break (no school)	Wed 11/25/15	Sat 11/28/15	
	Sponsor Telecon 9	Thu 12/3/15	Thu 12/3/15	



Team 12 Slide 11



Conclusion

Sponsor set new design goals for the test rig

Design Concepts based on improving previous design

Spring vs. Hydraulic damper

Electromagnet release

Gravity assist

Review with Sponsor to refine ideas

Order Parts pending Sponsor approval

Team 12 Slide 12

Presenter: Justin Vigo



Questions?

Team 12 Slide 13



References

- Wells, Robert. "University Capstone: Development of Hammer Blow Test Device to Simulate Pyrotechnic Shock (Second Year Project)." 14 Aug. 2015.
- DeMartino, Charles, Chad Harrell, Chase Mitchell, and Nathan Crisler. *Impact Testing and Pyrotechnic Shock Modeling*. Senior Design Team 15. 10 Apr. 2015. Web. 21 Sept. 2015.
 http://eng.fsu.edu/me/senior_design/2015/team15/Final%20Report_Team15.pdf>.
- 3. DeMartino, Charles, Chad Harrell, Chase Mitchell, and Nathan Crisler. *Development of*
- Hammer Blow Test Device to Simulate Pyrotechnic Shock. Senior Design Team 15. 10 Apr. 2015. Web. 21 Sept. 2015.
 http://eng.fsu.edu/me/senior_design/2015/team15/NeedsAssessment.pdf>.